



SoakLuxuriously



GLSeries

Hot Tub Control Systems

- State-of-the-art design
- Rigid heater mounting enclosure
- Easier installation and serviceability
- Multi-level diagnostic capabilities
- Strong and versatile



BALBOA
water group

Next Generation Hot Tub Control Systems

The Global Series Elite Series (GL) family of hot tub control systems were designed using Balboa's patented M7 temperature and water flow sensing technology and a new universal control platform. These features increase the reliability, ease of installation and serviceability of the control. Innovative features include having output connectors onboard, which eliminates a maze of wires in the enclosure, and ultimately reduces assembly time and room for error.



GL8000 System



ML900



ML700



ML550



ML551



ML400



ML260



ML240



ML200



AX10



AX20






AX30



AX40

GL Series

DEVICE / FUNCTION SUPPORTED	GL8000	GL2000
Circ Pump	Yes	Yes
Single Pump Control	2 Speed	2 Speed
2nd Pump Control	2 Speed	2 Speed
3rd Pump Control*	2 Speed	1 Speed
4th Pump Control*	1 Speed	1 Speed
5th Pump Control*	1 Speed	n/a
6th Pump Control*	1 Speed	n/a
Blower	1 Speed	1 Speed
Dimensions (cm)	38.15 x 31.11 x 9.04	28.58 x 31.11 x 9.04
Spa Light Control FiberEFX™	Yes	Yes
Qty of Main Panels	4	3
Qty of AX Panels	4	2
3- Level Spa Light Control	Yes	n/a
Halogen Fiber Optic Control	Yes	Yes
Heater		1-3kW
Voltage Supply		230VAC
Real Time Clock	Yes (with memory)	Yes (with memory)
Synchronized MoodEFX™ 	Yes	Yes
Certifications	AU/NZ	
IR Connector	Yes	Yes
Plastic Enclosure	n/a	Yes
Accessories	Ozone	

* Specific combinations of functions may not be available. Ask your sales rep for details.

GLS0910

©2009 Balboa Water Group. All rights reserved. Your Single Source Solution.
1382 Bell Avenue | Tustin, CA 92780 | p 714.384.0382 | www.balboawatergroup.com

BALBOA
water group